

Date: 7th November, 2023

The Manager
National Stock Exchange of India Limited
Exchange Plaza, 5th Floor,
Plot No. C-1, Block-G
Bandra Kurla Complex, Bandra (E)
Mumbai- 400 051
Symbol- SKIPPER

The Manager
BSE Limited
Phiroze Jeejeebhoy Towers, Dalal Street
Mumbai- 400 001
Scrip Code- 538562

<u>Subject: Outcome of Board Meeting held on 7th November, 2023 in terms of Regulation 30 of SEBI (Listing Obligations and Disclosure Requirements) Regulations, 2015</u>

Dear Sir,

This is to inform that the Board of Directors of the Company, at their meeting held today has, *interalia*, approved the Unaudited Financial Results (Standalone and Consolidated) of the Company along with Limited Review Report for the quarter and half- year ended 30th September, 2023. The said financial results along with the Limited Review Report issued by M/s. Singhi & Co., Statutory Auditors of the Company are enclosed.

The meeting of the Board of Directors commenced at 05.00 P.M. and concluded at 06.00 P.M.

Kindly take the same on record.

Thanking you,

Yours faithfully, For Skipper Limited

Anu Singh
Company Secretary & Compliance Officer

Encl: As above



161, Sarat Bose Road Kolkata-700 026, (India) T+91(0)33-2419 6000/01/02 E kolkata@singhico.com www.singhico.com

Limited Review Report on Unaudited Standalone Financial Results of Skipper Limited for the quarter and half year ended September 30, 2023 pursuant to Regulation 33 of SEBI (Listing Obligation and Disclosure Requirements) Regulations, 2015, as amended.

To, The Board of Directors Skipper Limited 3A, Loudon Street Kolkata – 700 017

- We have reviewed the accompanying statement of unaudited standalone financial results of M/s. Skipper Limited ("the Company") for the quarter and half year ended September 30, 2023, together with notes thereon (herein after referred to as "the Statement"), attached herewith. The statement is being submitted by the Company pursuant to the requirement of Regulation 33 of SEBI (Listing Obligations and Disclosure Requirements) Regulations, 2015 ("the Regulation") as amended, and has been initialled by us for identification purpose.
- 2. This Statement, which is the responsibility of the Company's Management and approved by the Board of Directors in their meeting held on November 7, 2023, has been prepared in accordance with the recognition and measurement principles laid down in the Indian Accounting Standard 34 "Interim Financial Reporting" ("Ind AS 34"), prescribed under section 133 of the Companies Act, 2013 as amended read with relevant rules issued thereunder and other accounting principles generally accepted in India. Our responsibility is to issue a report on these Statement based on our review.
- 3. We conducted our review of the statement in accordance with the Standard on Review Engagement (SRE) 2410 "Review of Interim Financial Information Performed by the Independent Auditor of the Entity" specified under Section 143(10) of the Companies Act, 2013. This Standard requires that we plan and perform the review to obtain moderate assurance as to whether the statement is free of material misstatement. A review is limited primarily to inquiries of Company personnel and analytical procedures applied to financial data and thus provide less assurance than an audit. We have not performed an audit and accordingly, we do not express an audit opinion.
- 4. Based on our review conducted as stated above, nothing has come to our attention that causes us to believe that the accompanying Statement, prepared in accordance with the applicable Indian Accounting Standards as prescribed under Section 133 of the Companies Act, 2013, as amended read with relevant rules issued there under and other recognized accounting principles practices and policies, has not disclosed the information required to be disclosed in terms of Regulation 33 of the SEBI (Listing Obligations and Disclosure Requirements) Regulations, 2015, as amended, including the manner in which it is to be disclosed, or that it contains any material misstatement.

CHI & CO. * STEEL ACCOUNTS

For SINGHI & CO.

Chartered Accountants
Firm Registration No.302049E

(Rahul Bothra)

Partner

Membership No. 067330

udin: 230 67330B GTPAR4426

Place: Kolkata

Dated: November 7, 2023

CIN: L40104WB1981PLC033408

Registered Office: 3A, Loudon Street, Kolkata – 700017, India Ph: 033- 22895731, Fax: 033-22895733, Email - investor.relations@skipperlimited.com, Web: www.skipperlimited.com

STATEMENT OF UNAUDITED STANDALONE FINANCIAL RESULTS FOR QUARTER AND HALF-YEAR ENDED 30 SEPTEMBER, 2023 (₹ in million, except per share data) Quarter Ended Half Year Ended Year Ended **Particulars** 30-Sep-23 30-Jun-23 30-Sep-22 30-Sep-23 30-Sep-22 31-Mar-23 Unaudited Unaudited Unaudited Unaudited Unaudited Audited 1 Revenue from Operations 7,723.73 5,545.81 4,620.02 13,269.54 8,780.91 19,803.00 Other Income 2 18.81 **1**4.55 11,72 33.36 23.23 53.17 Total Revenue (1+2) 7,742.54 5.560.36 4.631.74 13,302.90 8,804.14 19,856.17 Expenses Cost of Materials consumed 4,685,15 3,840,24 3,106.31 8,525.39 5,829.71 13,552.66 Changes in inventories of finished goods and work-in-progress (218.61)(660.38)(171.62)(878.99)(420.15)(884.42)Erection, sub-contracting and other project expenses 453.96 68.93 369.94 102.70 522.89 239.52 Employee benefits expense 320.55 269.13 254.60 974.91 589.68 491.83 Finance costs 348.90 280.97 225.38 629.87 465.74 1,040.09 Depreciation and amortisation expense 129 34 124 31 113.98 240.19 253.65 467.80 Other expenses 1,745.75 1,426.52 929.98 3.172.27 1.883.63 3,864,43 **Total Expenses** 7,465.04 5,349.72 4,561.33 12,814.76 19,385.41 8,730.47 5 Profit/ (Loss) before exceptional items and tax (3-4) 277.50 210.64 70.41 488,14 73.67 470.76 6 Exceptional Items Profit/ (Loss) before tax (5-6) 277.50 210.64 70.41 488.14 73.67 470.76 8 Tax Expense Current Tax 45.85 40.66 12.42 86.51 13.10 82.72 MAT Credit entitlement (12.42)(13.10)(1.55)Deferred Tax* 29.75 71.56 41.81 25.26 26.41 62.51 Total Tax Expenses 87.66 70.41 25,26 158.07 26.41 143.68 189.84 9 Profit/ (Loss) for the period (7-8) 140.23 45.15 330.07 47.26 327.08 10 Other Comprehensive Income (Net of Tax) (i) Items that will not be reclassified to Statement of Profit & Loss 0.67 0.67 0.62 1.34 1.25 2,68 (ii) Income tax relating to items that will not be reclassified to Statement of Profit & Loss (0.24)(0.23)(0.22)(0.47)(0.94)(0.44)(b) (i) Items that will be reclassified to Statement of Profit & Loss (15.73)21,39 5.66 9.07 (ii) Income tax relating to items that will be reclassified to Statement of Profit & Loss 5.49 (7.47)(1.98)(3.17)Total Other Comprehensive Income (Net of Tax) (a+b) (9.81)14.36 0.40 4.55 0.81 7.64 11 Total Comprehensive Income For The Period (9+10) 154.59 45.55 334.62 48.07 180.03 334.72 Paid up Equity Share Capital (Face Value Re 1 per Share) 102.67 102.67 102.67 102.67 102.67 102.67 Other Equity 7,576.94 Earnings per equity share (not annualised for quarter periods) Basic EPS (in Rs) 1.84 1.37 0.44 0.46 3.21 3.19 Diluted EPS (in Rs) 1.84 1 37 0.443 21 0.46 3.19

Cash EPS = [PAT + Depreciation +/- unrealised Derivative & foreign exchange loss/gain]/ Number of equity shares.

Cash EPS (in Rs.) #



3.20

2.40

1.86



4.63

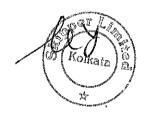
8.04

5.60

^{*} Deferred Tax Expenses includes utilisation of MAT Credit Entitlement.

Not	es to the Unaudited Standalone Financial Results								
	1. STANDALONE SEGMENTW	/ISE REVENUE, RE	SULTS, ASSETS	S AND LIABILIT	IES				
<u> </u>							(₹ in million		
	Particulars	(Quarter Ended		Half Year	Ended	Year Ended		
	T di Sicolari	30-Sep-23	30-Jun-23	30-Sep-22	30-Sep-23	30-Sep-22	31-Mar-23		
(a)	Segment Revenue	Unaudited	Unaudited	Unaudited	Unaudited	Unaudited	Audited		
Ι(α)	Engineering Products	E 050 00	446545	2 700 40	40.404.40				
	Polymer Products	5,958.98	4,165.12	3,798.40	10,124.10	6,894.55	15,238.54		
	Infrastructure Projects	1,123.01	1,282.17	712.83	2,405,18	1,591.68	4,059.49		
	Revenue from Operations	641.74	98.52	108.79	740.26	294.68	504.97		
(b)	Segment Results	7,723.73	5,545.81	4,620.02	13,269.54	8,780.91	19,803.00		
(0)	Engineering Products								
		634.11	463.92	322.90	1,098.03	597.24	1,612.31		
	Polymer Products	28.34	80.59	27.42	108.93	41.85	142.40		
	Infrastructure Projects	23.31	1.19	2.82	24.50	11.47	13.78		
	Total	685.76	545,70	353.14	1,231.46	650.56	1,768.49		
	Less: Interest Expense	348.90	280.97	225.38	629.87	465.74	1,040.09		
	Add: Interest Income	16.51	12.39	8.20	28.90	15.35	34.72		
	Less: Un-allocable Expenditure net-off unallocable income	75.87	66.48	65.55	142.35	126.50	292.36		
	Profit/ (Loss) Before Tax	277.50	210.64	70.41	488.14	73.67	470,76		
(c)	Segment Assets								
	Engineering Products	20,262.79	18,364.64	16,327,47	20,262.79	16,327.47	16,332.17		
	Polymer Products	4,038.36	4,074.28	3,695.74	4,038.36	3,695.74	3,858.48		
	Infrastructure Projects	1,459.16	1,071.08	1,144.55	1,459.16	1,144.55	901.39		
	Unallocated	1,556,40	1,348.73	1,022.54	1,556.40	, 1,022.54	1,139.85		
	Total Segment Assets	27,316.71	24,858.73	22,190.30	27,316.71	22,190.30	22,231.89		
(d)	Segment Liabilities	78.9.22	,	.,					
	Engineering Products	9,629.73	9,072.83	7,203.46	9,629.73	7,203.46	7,344.75		
	Polymer Products	805.91	1,102.30	739.42	805.91	739.42	1,179.09		
	Infrastructure Projects	1,024.51	628.66	425.25	1,024.51	425.25	561.06		
	Unallocated	716.57	654.67	575.94	716.57	575.94	627.19		
	Total Segment Liabilities	12,176.72	11,458.46	8,944.07	12,176.72	8,944.07	9,712.09		





2. STANDALONE STATEMENT OF ASSETS AND LIABILITIES		
	A	(₹ in million
Particulars	30-Sep-23	31-Mar-23
	Unaudited	Audited
ASSETS		
NON-CURRENT ASSETS		
Property, Plant and Equipment (Including Right of Use Assets)	7,253.24	6,957.49
Capital Work-in-Progress	217.93	71.36
Other Intangible Assets	10.42	12.24
Financial Assets		
-Investment in Joint Venture	106.03	106,03
-Other Financial Assets	505.21	455.35
Other Non-Current Assets Sub-total (a)	132.11	60.11
oun-total (a)	8,224.94	7,662.54
CURRENT ASSETS		
Inventories	10.055.05	
Financial Assets	10,655.00	9,132.01
-Trade Receivables	4.070.00	2 606
-Cash and Cash Equivalents	4,078.28	3,602.22
-Bank Balances Other Than Cash & Cash Equivalent	15.26	21.14
-Other Current Financial Assets	523.21 57.01	289.67
Contract Assets		34,60
Other Current Assets	2,170.54	181.37
Sub-total (b)	1,592.47 19,091.77	1,308.34
TOTAL (a+b):	27,316.71	14,569.35 22,231.89
EQUITY AND LIABILITIES EQUITY		
Equity Share capital	102.67	100.5
Other Equity	102.67	102.67
Sub-total (a)	7,901.28 8,003.95	7,576.94 7,679.61
LIABILITIES		
NON-CURRENT LIABILITIES		
Financial Liabilities		
-Borrowings	20000	
-Lease Liabilities	2,325.04	1,918.85
Contract Liabilities	142.69	89.78
Provisions	-	944.00
Deferred Tax Liabilities (Net)	59.93	63.48
Other Non-Current Liabilities	517.91	443.91
Sub-total (b)	40.76 3,086.33	43.88
 	3,086,33	3,503.90
CURRENT LIABILITIES	'	
Financial Liabilities		İ
-Borrowings	4,811,00	2,921.34
-Lease Liabilities	18.25	9.06
-Trade Payables		
-Total Outstanding Dues of Micro Enterprises and Small Enterprises	56.96	65.09
-Total Outstanding Dues of Creditor other than Micro enterprises and Small enterprises	7,628.70	5,816.06
-Other Financial Liabilities	206.97	203,11
Contract Liabilities	3,435.91	1,799.56
Other Current Liabilities	44.60	183.30
Provisions	13.23	13.23
Current Tax Liabilities (Net)	10.81	37.63
ub-total (c)	16,226.43	11,048.38
OTAL(a+b+c):	27,316.71	22,231.89





Particular Control of the Control of	· · · · · · · · · · · · · · · · · · ·			(₹ in millior
2 11 1		Half Yea	r Ended	Year Ended
Particulars		30-Sep-23	30-Sep-22	31-Mar-23
		Unaudited	Unaudited	Audited
A CASH FLOW FROM OPERATING ACTIVITIES				
Profit/ (Loss) before Tax		488,14	73.67	470.76
Adjustment for				
Depreciation		253.65	240.19	467.80
(Profit)/Loss on Sale of Fixed Assets		2,21	(2.57)	(2.64
Unrealised Foreign Exchange Fluctuations	•	(1.34)	(39.38)	(38.00
Fair Value movement (Gain)/Loss in Derivative Instruments		(13.25)	227.78	69.45
Provision for allowances under expected credit loss		15.50	6.26	(9.55
Irrecoverable Debts/Advances Written Off (net)		62.07	9.47	91.56
Finance Costs		629.87	465.74	1,040.09
Deferred Revenue Income		(3.13)	(3.21)	(6.32
Interest Income		(28.90)	(15.35)	(34.72
Operating profit before Working Capital Changes		1,404.82	962.60	2,048.43
Changes in Working Capital				
(Increase)/decrease in Trade Receivables		(553.74)	644.71	664.60
(Increase)/decréase in Inventories		(1,522.99)	(1,196.05)	(1,271.37
(Increase)/decrease in Other Financial Assets & Other Assets		(353.82)	(368.68)	(393.08
(Increase)/decrease in Contract Assets		(1,989.17)	(15.95)	100.62
Increase/(decrease) in Trade Payables		1,805.38	(236.61)	(381.32
Increase/(decrease) in Other Financial Liabilities & Other Liabilities	•	(135,55)	(36.63)	98.18
Increase/(decrease) in Contract Liabilities		692.35	1,204.50	2,099.63
Cash Generated from Operations		(652.72)	957.89	2,965.69
Direct taxes paid		(113.34)	(24.94)	(123.78
NET CASH GENERATED /(USED IN) OPERATING ACTIVITIES	Α	(766.06)	932.95	2,841.91
B CASH FLOW FROM INVESTING ACTIVITIES				***
Purchase of Property, Plant and Equipment and other Intangible Assets		(633,35)	(562.16)	(849.27
Sales Proceeds of Property, Plant and Equipment and other Intangible As	sets	5.21	11.79	18.28
(Increase)/decrease in Fixed Deposits		(268.77)	(93.32)	(166.93)
Interest income on Fixed Deposits		3.59	8.68	18.53
NET CASH GENERATED /(USED IN) INVESTING ACTIVITIES	В	(893.32)	(635.01)	(979.39
C CASH FLOW FROM FINANCING ACTIVITIES	•			
' Interest Paid		(621.57)	(458.30)	(1,027.72
Dividend paid including dividend distribution tax	•	(10.27)	(10.27)	(10.27)
Proceeds from Long-Term Borrowings		746.53	605.14	608.67
Repayment of Long-Term Borrowings		(395.12)	(495.51)	(902,87)
Principal Payment of Lease Liabilities		(7.12)	(5.02)	(10.33)
Increase/(decrease) in Short-Term Borrowings		1,941.05	65.93	(510.03)
NET CASH GENERATED /(USED IN) FINANCING ACTIVITIES	C	1,653.50	(298.03)	(1,852.55)
NET INCREASE/(DECREASE) IN CASH & CASH EQUIVALENTS	A+B+C	(5.88)	(0.09)	9.97
ADD: OPENING CASH & CASH EQUIVALENTS		21.14	11.17	11.17
CLOSING CASH & CASH EQUIVALENTS		15.26	11.08	21.14


a The above Standalone Cash Flow statement has been prepared under the "Indirect method" as set out in Indian Accounting Standard (Ind AS) 7- Statement of Cash Flows.

b Cash & Cash Equivalents comprises of:

(₹ in million)

			As At	
·	Particulars	30-Sep-23	30-Sep-22	31-Mar-23
		Unaudited	Unaudited	Audited
Cash on hand		3.22	4.68	2.25
Balances with Scheduled Bar		12.04	6.40	18.89
Closing Cash & Cash Equival	ent	15.26	11.08	21.14





- The above standalone financial Results as reviewed by the Audit Committee were taken on record by the Board of Directors at its meeting held on 7th November, 2023. The Statutory Auditors have carried out limited review of the above financial results.
- 5 Other expenses includes derivative and foreign exchange Gain/(Loss) as per details below:

(₹ in million)

Particulars	C	Quarter Ended			Quarter Ended Haif Year Ended		Year Ended
	30-Sep-23	30-Jun-23	30-Sep-22	30-Sep-23	30-Sep-22	31-Mar-23	
Realised Derivative and foreign exchange Gain/(Loss)	22.38	16.43	(89.56)	38.81	(65.74)	(211.86)	
Unrealised Derivative and foreign exchange Gain/(Loss)	(9.58)	18.50	(32.02)	8.92	(188.39)		
Total	12.80	34.93	(121.58)	47.73	(254.13)	(242.53)	

- The Company has made an assessment of the impact of The Taxation Laws (Amendment) Act 2019 ('the Act') and decided to continue with the existing tax structure until the utilisation of MAT credit entitlement, tax incentives and deductions available to the Company. In compliance with the accounting standards, the Company is calculating the deferred tax liabilities at existing tax rate of 30% on liabilities and assets which are expected to cease by the date of transition and at lower tax rate u/s 115BAA of Income Tax Act on liabilities and assets which are expected to remain post-transition date.
- The Code on Social Security, 2020 (Code) related to employee benefits during employment and post-employment received Presidential assent in Sep'2020. The Code has been published in the Gazette of India; however, the date on which the Code will come into effect has not been notified and the final rules/interpretation have not yet been issued. The Company will assess the impact of the Code when it comes into effect and will record any related impact in the period the Code becomes effective. However, the Company envisages that the impact of the above will not be material.
- 8 Previous year/periods figures have been regrouped or rearranged, wherever necessary.

For and on behalf of the Board

SAJAN KUMAR BANSAL Managing Director

Kolkata

de

DIN - 00063555

Place: Kolkata Dated: 07-11-2023





161, Sarat Bose Road Kolkata-700 026, (India) T+91(0)33-2419 6000/01/02 Ekolkata@singhico.com www.singhico.com

Limited Review Report on Unaudited Consolidated Financial Results of Skipper Limited for the quarter and half year ended September 30, 2023 pursuant to Regulation 33 of SEBI (Listing Obligation and Disclosure Requirements) Regulations, 2015, as amended.

To, The Board of Directors Skipper Limited 3A, Loudon Street Kolkata – 700017

- We have reviewed the accompanying statement of unaudited consolidated financial results of M/s. Skipper Limited (hereinafter referred to as the "Company") and its interest in joint venture for the quarter and half year ended September 30, 2023, together with notes thereon (herein after referred to as "the Statement"), attached herewith. The Statement is being submitted by the Company pursuant to the requirement of Regulation 33 of SEBI (Listing Obligations and Disclosure Requirements) Regulations, 2015 ("the Regulation"), as amended, and has been initialled by us for identification purpose.
- 2. This statement, which is the responsibility of the Company's Management and approved by the Company's Board of Directors, in their meeting held on November 7, 2023 has been prepared in accordance with the recognition and measurement principles laid down in the Indian Accounting Standard 34 "Interim Financial Reporting" ("Ind AS 34"), prescribed under Section 133 of the Companies Act, 2013 as amended, read with relevant rules issued there under and other accounting principles generally accepted in India. Our responsibility is to issue a report on the Statement based on our review.
- 3. We conducted our review of the statement in accordance with the Standard on Review Engagement (SRE) 2410 "Review of Interim Financial Information Performed by the Independent Auditor of the Entity," specified under Section 143(10) of the Companies Act, 2013. This standard requires that we plan and perform the review to obtain moderate assurance as to whether the statement is free from material misstatement. A review of interim financial information consists of making enquiries primarily of persons responsible for financial and accounting matters and applying analytical and other review procedures. A review is substantially less in scope than an audit conducted in accordance with the standards on auditing and consequently does not enable us to obtain assurance that we would be aware of all significant matters that might be identified in an audit. Accordingly, we do not express an audit opinion.

We also performed procedures in accordance with the circular issued by the SEBI under Regulation 33(8) of the SEBI (Listing Obligations and Disclosure Requirements) Regulations, 2015, as amended, to the extent applicable.

- The statement includes the financial result of entities given below which has been reviewed by us: Joint Venture – Skipper Metzer India LLP.
- 5. Based on our review conducted and procedure performed as stated in para 3 above, nothing has come to our attention that causes us to believe that the accompanying statement prepared in accordance with the applicable Indian Accounting Standards as prescribed under Section 133 of the Companies Act, 2013 as amended, read with relevant rules issued there under and other recognized accounting practices and policies, has not disclosed the information required to be disclosed in terms of Regulation 33 of the SEBI (Listing Obligations and Disclosure Requirements) Regulations, 2015, as amended, including the manner in which it is to be disclosed, or that it contains any material misstatement.

Chichle Co

For SINGHI & CO. Chartered Accountants

Firm Registration No.302049E

(Rahul Bothra)
Partner

Place: Kolkata

Dated: November 7, 2023

CIN:L40104WB1981PLC033408

Registered Office: 3A, Loudon Street, Kolkata ~ 700017, India Ph: 033- 22895731, Fax: 033-22895733, Email - investor relations@skipperlimited.com, Web: www.skipperlimited.com

STATEMENT OF UNAUDITED CONSOLIDATED FINANCIAL RESULTS FOR QUARTER AND HALF-YEAR ENDED 30 SEPTEMBER, 2023

(₹ in million, except per share data) Quarter Ended Half Year Ended Year Ended **Particulars** 30-Sep-23 30-Jun-23 30-Sep-22 30-Sep-23 30-Sep-22 31-Mar-23 Unaudited Unaudited Unaudited Unaudited Unaudited Audited Revenue from Operations 7 723 73 5.545.81 13,269.54 4.620.02 8.780.91 19 803 00 Other Income 18.81 14.55 11.72 33.36 23.23 53.17 3 Total Revenue (1+2) 7,742.54 5,560.36 4,631.74 13,302.90 8,804.14 19,856.17 Expenses Cost of Materials consumed 4,685.15 3,840.24 3,106.31 8,525,39 5.829.71 13 552 66 Changes in inventories of finished goods and work-in-progress (884.42) (218.61)(660.38)(171.62) (878.99)(420.15)Erection, sub-contracting and other project expenses 453.96 68 93 102.70 522.89 239 52 369.94 Employee benefits expense 320.55 269.13 254.60 589.68 491.83 974.91 Finance costs 348.90 280.97 225.38 629.87 465.74 1,040.09 Depreciation and amortisation expense 129.34 124.31 113.98 253.65 240.19 467.80 Other expenses 1,745.75 1,426.52 929.98 3,172.27 1,883.63 3,864.43 Total Expenses 7,465.04 5,349.72 4,561.33 8,730.47 12,814.76 19,385.41 Profit/ (Loss) before exceptional items and tax (3-4) 277,50 210.64 70.41 488.14 73.67 470.76 Share of profit/ (Loss) of Joint Venture 7.99 22.31 (15.23) 30.30 (23.81)28.58 Profit/ (Loss) before exceptional items and tax (5+6) 285.49 232.95 55.18 518.44 49.86 499,34 8 Exceptional items 9 Profit/ (Loss) before tax (7-8) 285.49 232.95 55,18 518.44 49.86 499.34 10 Tax Expense Current Tax 45.85 40.66 12.42 86.51 13.10 82.72 MAT Credit entitlement (12.42)(13.10)(1.55)Deferred Tax* 41.81 29.75 25.26 71.56 26.41 62.51 Total Tax Expenses 87.66 70.41 25.26 158.07 26.41 143.68 11 Profit/ (Loss) for the period (9-10) 197.83 162.54 29.92 360.37 23.45 355.66 12 Other Comprehensive Income (Net of Tax) (i) Items that will not be reclassified to Statement of Profit & Loss (a) 0.670.67 0.62 1.25 1.34 2.68 (ii) Income tax relating to items that will not be reclassified to Statement of Profit & Loss (0.24)(0.23)(0.22)(0.47)(0.44)(0.94)(b) (i) Items that will be reclassified to Statement of Profit & Loss (15.73)21.39 5.66 9.07 (ii) Income tax relating to items that will be reclassified to Statement of Profit & Loss 5.49 (7.47)(1.98)(3.17)Share of Other Comprehensive Income of joint venture (c) (0.21)Total Other Comprehensive Income (Net of Tax) (a+b+c) (9.81)14.36 0.40 4.55 0.81 7.43 Total Comprehensive Income For The Period (11+12) 188.02 176.90 30.32 364.92 24.26 363.09 Paid up Equity Share Capital (Face Value Re 1 per Share) 102.67 102.67 102.67 102.67 102.67 102.67 7,571.46 Earnings per equity share (not annualised for quarter periods) Basic EPS (in Rs) 1.93 1.58 0.29 3.51 0.23 3.46 Diluted EPS (in Rs) 1.93 1.58 0.29 3.51 0.23 3,46 Cash EPS (in Rs.) # 3.28 1.71 8.32

^{*} Deferred Tax Expenses includes utilisation of MAT Credit Entitlement.

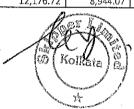




[#] Cash EPS = [PAT + Depreciation +/- unrealised Derivative & foreign exchange loss/gain]/ Number of equity shares.

Note	s to the Unaudited Consolidated Financial Results			. 118-2-2				
	1. CONSOLIDATED SEGMENTW	ISE REVENUE, RE	SULTS, ASSETS	AND LIABILITIE	S			
			70,000				(₹ in million	
	Particulars		luarter Ended		Half Year	r Ended	Year Ended	
	·	30-Sep-23	30-Jun-23	30-Sep-22	30-Sep-23	30-Sep-22	31-Mar-23	
,		Unaudited	Unaudited	Unaudited	Unaudited	Unaudited	Audited	
(a)	Segment Revenue	1						
	Engineering Products	5,958.98	4,165.12	3,798.40	10,124.10	6,894.55	15,238.54	
	Polymer Products	1,123.01	1,282.17	712.83	2,405.18	1,591.68	4,059.49	
	Infrastructure Projects	641.74	98.52	108.79	740.26	294.68	504.97	
	Revenue from Operations	7,723.73	5,545.81	4,620.02	13,269.54	8,780.91	19,803.00	
(b)	Segment Results							
	Engineering Products	634.11	463.92	322.90	1,098.03	597.24	1,612.31	
	Polymer Products	28.34	80.59	27.42	108.93	41.85	142.40	
	Infrastructure Projects	23.31	1.19	2,82	24.50	11.47	13.78	
	Total	685.76	545.70	353.14	1,231.46	650.56	1,768.49	
	Less: Interest Expense	348.90	280.97	225.38	629.87	465.74	1,040.09	
	Add: Interest Income	16.51	12.39	8.20	28.90	15.35	34,72	
	Less: Un-allocable Expenditure net-off unallocable income	75.87	66:48	65.55	142.35	126.50	292,36	
	Share of profit/ (Loss) of Joint Ventures	7.99	22.31	(15.23)	30.30	(23.81)	28.58	
	Profit/ (Loss) Before Tax	285,49	232.95	55.18	518.44	49.86	499.34	
c)	Segment Assets							
	Engineering Products	20,262.79	18,364.64	16,327.47	20,262.79	16,327,47	16,332.17	
	Polymer Products	4,038.36	4,074.28	3,695.74	4,038.36	3,695.74	3,858.48	
	İnfrastructure Projects	1,459.16	1,071.08	1,144.55	1,459.16	1,144.55	901.39	
	Unallocated	1,581.23	1,365.57	964.89	1,581.23	964.89	1,134.37	
	Total Segment Assets	27,341.54	24,875.57	22,132.65	27,341.54	22,132.65	22,226.41	
d)	Segment Liabilities			,		,	7	
	Engineering Products	9,629.73	9,072.83	7,203.46	9,629.73	7,203.46	7,344.75	
	Polymer Products	805.91	1,102.30	739.42	805,91	739,42	1,179.09	
	Infrastructure Projects	1,024.51	628.66	425.25	1,024.51	425.25	561.06	
	Unallocated	716.57	654,67	575.94	716.57	575.94	627.19	
	Total Segment Liabilities	12,176.72	11,458.46	8,944.07	12,176.72	8,944.07	9,712.09	





2. CONSOLIDATED STATEMENT OF ASSETS AND LIABILITIES		(₹ in million
	As	
Particulars	30-Sep-23	31-Mar-23
	Unaudited	Audited
ASSETS	·	
NON-CURRENT ASSETS		
Property, Plant and Equipment (Including Right of Use Assets)	7,253.24	6,957.45
Capital Work-In-Progress	217.93	71.36
Other Intangible Assets	10.42	12.24
Financial Assets -Investment	420.05	400.55
-Other Financial Assets	130,86	100.55
Other Non-Current Assets	505.21	455.35
Sub-total (a)	132.11 8,249.77	7,657.06
	0,243.77	7,057.00
CURRENT ASSETS	•	
Inventories	10,655.00	9,132.01
Financial Assets	10,000.00	3,232.732
-Trade Receivables	4,078.28	3,602.22
-Cash and Cash Equivalents	15.26	21.14
-Bank Balances Other Than Cash & Cash Equivalent	523.21	289.67
-Other Current Financial Assets	57.01	34.60
Contract Assets	2,170.54	181.37
Other Current Assets	1,592.47	1,308.34
Sub-total (b)	19,091.77	14,569.35
TOTAL (a+b):	27,341.54	22,226.41
EQUITY AND LIABILITIES		
EQUITY .		
Equity Share capital	102.67	102.67
Other Equity	7,926.11	7,571.46
Sub-total (a)	8,028.78	7,674.13
LIABILITIES		
NON-CURRENT LIABILITIES	•	
Financial Liabilities		
-Borrowings	2,325.04	1,918.85
-Lease Liabilities	142.69	89.78
Contract Liabilities	1-2.05	944.00
Provisions	59.93	63.48
Deferred Tax Liabilities (Net)	517,91	443.91
Other Non-Current Liabilities	40.76	43,88
Sub-total (b)	3,086.33	3,503.90
CURRENT LIABILITIES		ľ
Financial Liabilities		
-Borrowings	4,811.00	2,921.34
-Lease Liabilities	18.25	9.06
-Trade Payables		
-Total Outstanding Dues of Micro Enterprises and Small Enterprises	56.96	65.09
-Total Outstanding Dues of Creditor other than Micro enterprises and Small enterprises	7,628.70	5,816.06
-Other Financial Liabilities	206.97	203.11
Contract Liabilities	3,435.91	1,799.56
Other Current Liabilities	44.60	183.30
Provisions Current Tay Liabilities (Not)	13.23	13.23
Current Tax Liabilities (Net) Sub-total (c)	10.81	37.63
TOTAL(a+b+c):	16,226.43	11,048.38
i o u info i o i ofe	27,341.54	22,226.41





	3. CONSOLIDATED CASH FLOW STATEMEN	VI			(₹ in million)
			Half Year	Ended	Year Ended
	Particulars		30-Sep-23	30-Sep-22	31-Mar-23
		•	Unaudited	Unaudited	Audited
Α	CASH FLOW FROM OPERATING ACTIVITIES	•			
	Profit/ (Loss) before Tax		518.44	49.86	499.34
	Adjustment for				
	Depreciation		253.65	240.19	467.80
	(Profit)/Loss on Sale of Fixed Assets	-	2.21	(2.57)	(2.64)
	Unrealised Foreign Exchange Fluctuations		(1.34)	(39.38)	(38.00)
	Fair Value movement (Gain)/Loss in Derivative Instruments		(13.25)	227.78	69.45
	Share of (profit)/ Loss of Joint Ventures		(30.30)	23.81	(28.58)
	Provision for allowances under expected credit loss		15,50	6.26	(9.55)
	Irrecoverable Debts/Advances Written Off (net)		62.07	9.47	91.56
	Finance Costs		629.87	465.74	1,040.09
•	Deferred Revenue Income		(3.13)	(3.21)	(6.32)
	Interest Income		(28.90)	(15,35)	(34.72)
	Operating profit before Working Capital Changes		1,404.82	962.60	2,048.43
	Changes in Working Capital				
	(Increase)/decrease in Trade Receivables		(553.74)	644.71	664.60
	(Increase)/decrease in Inventories		(1,522.99)	(1,196.05)	(1,271.37)
	(Increase)/decrease in Other Financial Assets & Other Assets		(353.82)	(368.68)	(393.08)
	(Increase)/decrease in Contract Assets		(1,989.17)	(15.95)	100.62
	Increase/(decrease) in Trade Payables		1,805.38	(236.61)	(381.32)
	Increase/(decrease) in Other Financial Liabilities & Other Liabilities		(135.55)	(36.63)	98.18
	Increase/(decrease) in Contract Liabilities		692.35	1,204.50	2,099.63
	Cash Generated from Operations		(652.72)	957.89	2,965.69
	Direct taxes paid		(113.34)	(24.94)	(123.78)
	NET CASH GENERATED /(USED IN) OPERATING ACTIVITIES A		(766.06)	932.95	2,841.91
В	CASH FLOW FROM INVESTING ACTIVITIES				
	Purchase of Property, Plant and Equipment and other Intangible Assets		(633.35)	(562.16)	(849.27)
	Sales Proceeds of Property, Plant and Equipment and other Intangible Assets		5.21	11.79	18.28
	(Increase)/decrease in Fixed Deposits		(268.77)	(93.32)	(166.93)
	Interest income on Fixed Deposits		3.59	8.68	18.53
	NET CASH GENERATED /(USED IN) INVESTING ACTIVITIES B		(893.32)	(635.01)	(979.39)
C	CASH FLOW FROM FINANCING ACTIVITIES		·		
	Interest Paid		(621.57)	(458.30)	(1,027.72)
	Dividend paid including dividend distribution tax		(10.27)	(10.27)	(10.27)
	Proceeds from Long-Term Borrowings		746.53	605.14	608,67
	Repayment of Long-Term Borrowings		(395.12)	(495.51)	(902.87)
	Principal Payment of Lease Liabilities		(7.12)	(5.02)	(10.33)
	Increase/(decrease) in Short-Term Borrowings		1,941.05	65.93	(510,03)
	NET CASH GENERATED /(USED IN) FINANCING ACTIVITIES C		1,653.50	(298.03)	(1,852.55)
	NET INCREASE/(DECREASE) IN CASH & CASH EQUIVALENTS A+B+C		(5.88)	(0.09)	9.97
	ADD: OPENING CASH & CASH EQUIVALENTS		21.14	11.17	11.17
	CLOSING CASH & CASH EQUIVALENTS		15.26	11.08	21.14

a The above Consolidated Cash Flow statement has been prepared under the "Indirect method" as set out in Indian Accounting Standard (Ind AS) 7- Statement of Cash Flows.

Cash & Cash Equivalents comprises of:

(₹ in million)

		As at			
Particulars	30-Sep-23	30-Sep-22	31-Mar-23		
	Unaudited	Unaudited	Audited		
Cash on hand	3.22	4.68	2.25		
Balances with Scheduled Banks-In Current Accounts	12.04	6.40	18.89		
Closing Cash & Cash Equivalent	15.26	11.08	21.14		



- 4 . The above consolidated financial Results as reviewed by the Audit Committee were taken on record by the Board of Directors at its meeting held on 7th November, 2023. The Statutory Auditors have carried out limited review of the above financial results.
- As on 30 September, 2023, Skipper Group ("the Group") comprises the parent Company i.e. Skipper Limited and one Joint Venture.
- 6 Other expenses includes derivative and foreign exchange Gain/(Loss) as per details below:

(₹ In million)

Particulars	Q	Quarter Ended		Half Year	r Ended	Year Ended
	30-Sep-23	30-Jun-23	30-Sep-22	30-Sep-23	30-Sep-22	31-Mar-23
Realised Derivative and foreign exchange Gain/(Loss)	22.38	16.43	(89.56)	38.81	(65.74)	(211.86)
Unrealised Derivative and foreign exchange Gain/(Loss)	(9.58)	18.50	(32:02)	8.92	(188.39)	(30.67)
Total	12.80	34.93	(121.58)	47.73	(254,13)	(242.53)

- The Company has made an assessment of the impact of The Taxation Laws (Amendment) Act 2019 ('the Act') and decided to continue with the existing tax structure until the utilisation of MAT credit entitlement, tax incentives and deductions available to the Company. In compliance with the accounting standards, the Company is calculating the deferred tax liabilities at existing tax rate of 30% on liabilities and assets which are expected to cease by the date of transition and at lower tax rate u/s 115BAA of Income Tax Act on liabilities and assets which are expected to remain post-transition date.
- 8. The Code on Social Security, 2020 (Code) related to employee benefits during employment and post-employment received Presidential assent in Sep'2020. The Code has been published in the Gazette of India; however, the date on which the Code will come into effect has not been notified and the final rules/interpretation have not yet been issued. The Company will assess the impact of the Code when it comes into effect and will record any related impact in the period the Code becomes effective. However, the Company envisages that the impact of the above will not be material.
- 9 Previous year/periods figures have been regrouped or rearranged, wherever necessary.

For and on behalf of the Board

SAJAN KUMAR BANSAI Managing Director

Kolkata

DIN - 00063555

Place: Kolkata Dated: 07-11-2023

